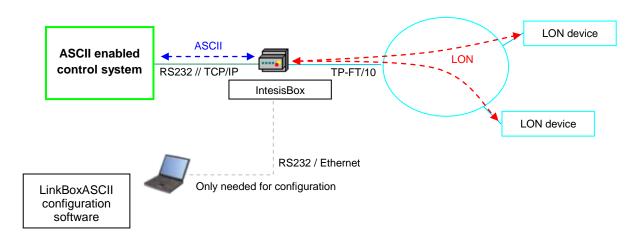


Gateway for integration of LON devices into ASCII enabled control systems.

Integrate Air Conditioning from the main manufacturers (DAIKIN, Mitsubishi Electric, Mitsubishi Heavy Industries, LG electronics, Toshiba, Fujitsu General...) equipped with LON interface into your ASCII enabled control system (AMX, Crestron, Extron, LiteTouch...) "talking" simple ASCII messages.



LON interface of IntesisBox reads continuously LON devices configured by polling. All the updated readings are maintained in IntesisBox's memory for immediate interaction with the ASCII system when requested. *Points in LON can be read and written easily from the ASCII controller device. Each LON basic data type of network variables in LON devices can be mapped into an individual internal register, accessible through ASCII messages.*

IntesisBox can be configured to notify to the ASCII controller whatever change of value detected for a point by means of spontaneous messages sent through the ASCII interface, configurable individually per point (no need of continuous polling by the ASCII controller). ASCII interface of IntesisBox uses serial RS232 communication (baud rate configurable) or TCP/IP connection.

IntesisBox has the ability to declare devices as commissioned, if needed, thus avoiding the need for a LON integration tool for commissioning. LON devices can be addressed either using Neuron-Id (physical address) or subnet/node for commissioned networks.

The configuration of the IntesisBox is done with *LinkBoxASCII*, a friendly software configuration tool for Windows[®] supplied along with IntesisBox with no additional cost. With the installation of LinkBoxASCII, a Demo project for integration of LON devices is also installed, using this demo project makes the engineering needed for this integration easy and quick.

TRADEMARKS: All trademarks and tradenames used in this document are acknowledged to be the copyright of their respective holders. The information in this document may change without preadvise.

© Intesis Software S.L. - All rights reserved



1. IntesisBox capacity

Element	Max. (Basic version)	Max. (Extended version)	Notes
Type of LON devices			Those supporting <i>Free Topology</i> channel (FT-10)
ASCII devices	1	1	Only one ASCII device, either through RS232 or TCP/IP, can be connected at a time. Both connections can't be enabled simultaneously.
Supported number of LON network variable fields	500	4000	Maximum number of points (ASCII registers) that can be defined into IntesisBox. Each of them can contain an individual field from a LON network variable.
Supported number of LON devices	64	128	Maximum number of different LON devices that can be defined into IntesisBox (to read/write points into them).

There are two different models of *IntesisBox[®] ASCII Server - LON* with different capacity each one.

- Basic version with capacity of 500 points and 64 LON devices. Ref.: IBOX-ASCII-LON-A
- Extended version with capacity of 4000 points and 128 LON devices. Ref.: IBOX-ASCII-LON-B

TRADEMARKS: All trademarks and tradenames used in this document are acknowledged to be the copyright of their respective holders. The information in this document may change without preadvise.

© Intesis Software S.L. - All rights reserved

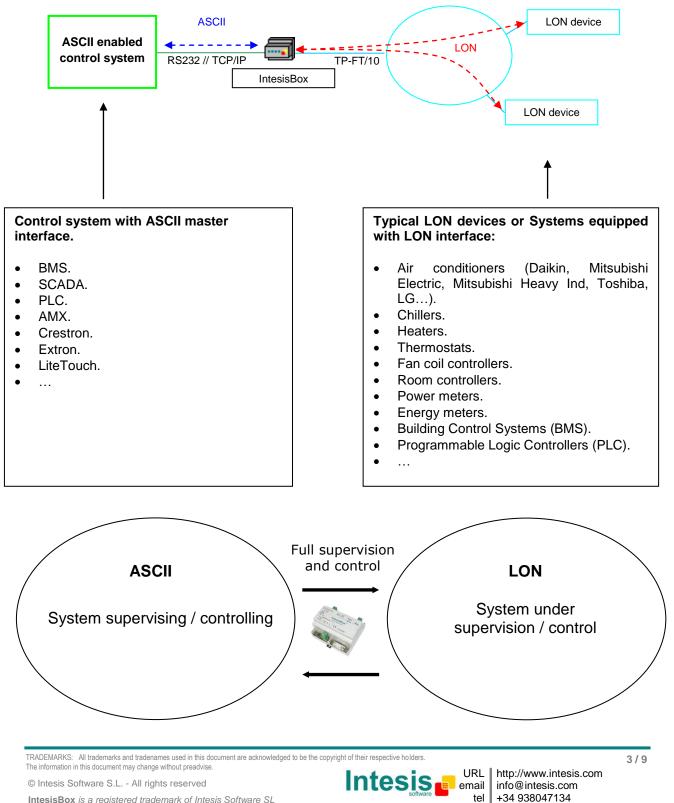
IntesisBox is a registered trademark of Intesis Software SL



URL http://www.intesis.com email tel +34 938047134

2. Sample applications

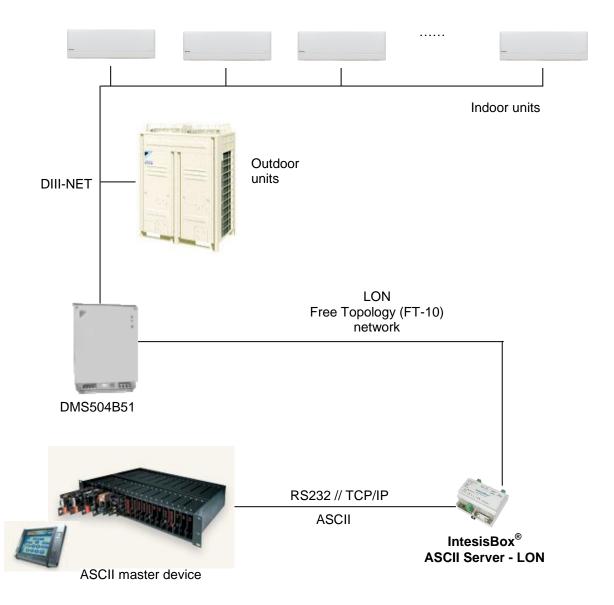
Integration of any LON device or system into ASCII enabled control systems.



3. Typical applications

Integration of Daikin VRV Air Conditioning into ASCII enabled control systems.

For this application, Daikin VRV Air Conditioning system must be equipped with Daikin LON gateway (model DMS504B51), this Daikin gateway is normally commissioned by Daikin technical personnel, contact your nearest Daikin distributor for details.



In the technical documentation of IntesisBox supplied with the device, extended details on how to configure IntesisBox for this application is provided.

Also, if you are interested in this kind of application, Intesis Software can provide you sample projects for IntesisBox, these sample projects contain specific configuration to integrate any brand of air conditioning with LonWorks connectivity, with these sample projects the configuration and commissioning of IntesisBox for this kind of application becomes easy and quick, almost plug & play.

TRADEMARKS: All trademarks and tradenames used in this document are acknowledged to be the copyright of their respective holders The information in this document may change without preadvise. Intesis © Intesis Software S.L. - All rights reserved email IntesisBox is a registered trademark of Intesis Software SL



URL http://www.intesis.com info@intesis.com +34 938047134

4. ASCII interface of IntesisBox

Type of communication supported

- Serial RS232 (DB9 male connector, DTE).
 - Baud rate configurable from 1200 to 57600 bps.
 - 8 data bits, no parity, 1 stop bit.
- TCP/IP Ethernet connection (RJ45)

Data Format

All ASCII messages are always of fix format and associated to point's internal addresses, no matter the parameters of the LON SNVT associated.

This means that there is no need to change the ASCII controller program whenever the LON configuration changes. When this happens just change the configuration of the gateway and that's all, the ASCII controller programming remains exactly the same.

Message to read a point's value: >Daaaa?\r

aaaa is a 4 digits number indicating the internal point's address inside IntesisBox. *V* means carriage return character (HEX 0D, DEC 13).

Message to write a point's value: >Daaaa=vv\r

aaaa is a 4 digits number indicating the internal point's address inside IntesisBox. **vv** is the desired value for the point (it can be just integer or fractional, decimal point is used to separate integer and fractional parts if the number is fractional). **v** means carriage return character (HEX 0D, DEC 13).

Message informing about a point's value: >Daaaa=vv\r

aaaa is a 4 digits number indicating the internal point's address inside IntesisBox.
vv is the actual value of the point (it can be just integer or fractional, decimal point is used to separate integer and fractional parts if the number is fractional).
vr means carriage return character (HEX 0D, DEC 13).

This type of message is sent spontaneously by IntesisBox when receiving a change from LON, or sent in response to a previous poll of the point.

Messages to indicate erroneous actions:

>E01\r Is returned when trying to read a point not configured in IntesisBox.>E02\r Is returned when trying to write a point not permitted to be written.

Examples:

>D0001?\r Message sent to IntesisBox to read value of point 1.
 >D0001=23.5\r Message sent by IntesisBox to inform about the actual value of point 1 (value=23.5).
 >D0001=24.5\r Message sent to IntesisBox to write a value of point 1 (value=24.5).

<u>Acknowledgement</u>

IntesisBox can be configured to respond with an ACK message after executing a successful write request (ACK message is **>OK\r**)

TRADEMARKS: All trademarks and tradenames used in this document are acknowledged to be the copyright of their respective holders. The information in this document may change without preadvise.

© Intesis Software S.L. - All rights reserved



5. LON interface of IntesisBox

Specifications

LON supported channel: Free Topology (FT-10)

Configurable addressing options (on a 'per device' basis):

- Subnet / node
- Neuron-Id

Network variable sample rate:

 Below 60ms per network variable (each network variable may contain several fields, which will be mapped to different ASCII datapoints, if needed).

Supported network variable types:

- All standard network variable types published by LonMark International are directly supported by configuration tool, *LinkBoxASCII*.
- Support for user-defined network variable types can be added in each case, by entering their definition in *LinkBoxASCII*. In this case, following information needs to be provided:
 - Scale factors: *a*, *b* and *c*
 - Number of fields
 - Basic LON data type of each field

Supported basic LON data types

Basic LON data type	Description	
Signed short	8-bit signed data	
Unsigned short	8-bit unsigned data	
Enum	8-bit unsigned data	
Signed long	16-bit signed data	
Unsigned long	16-bit unsigned data	
Signed quad	32-bit signed data	
Unsigned quad	32-bit unsigned data	
Float	32-bit IEEE float	
Bitfield	1 to 8-bit length unsigned bitfield	

TRADEMARKS: All trademarks and trademarks used in this document are acknowledged to be the copyright of their respective holders. The information in this document may change without preadvise.

© Intesis Software S.L. - All rights reserved



URL http://www.intesis.com email info@intesis.com +34 938047134

6. Configuration tool

	 /isual engineering tool, easy of use, for gateway's configuration and supervision compatible with Microsoft Windows operating systems, supplied with the gateway free of charge. Multi-window tool allowing to supervise simultaneously the communication activity with both protocols (systems), real time values for all the signals allowing to modify any value (very useful for test purposes), console window showing debug and working status messages, and configuration windows to configure all the gateway's parameters and signals. Signals configuration in plain text files (tab separated) for easy and quick configuration using Microsoft Excel (very useful in projects with a lot of points). Allows configuring the gateway's parameters and signals while in off-line not connected to the gateway. Connection to the gateway for download the configuration and supervision by using serial COM port of the PC (serial cable supplied with the gateway) or through TCP/IP connection. Allows configuring all the external protocols available for IntesisBox[®] ASCII series. Jpgrades for this software tool available free of charge whenever a new protocol is added to the IntesisBox[®] ASCII series. Multi-project tool allowing having in the engineer's PC the configuration for all the sites with different IntesisBox[®] ASCII series. Multi-anguage tool, all the language-dependent strings are in a plain text file tab separated) for easy modification or addition of new languages. A list of system commands is available to send to the gateway for debugging and adjust purposes (Reset, Date/time consultation/adjust, Firmware version equest).
--	---

In LinkBoxASCII, an embedded tool for import XIF files makes the configuration of the IntesisBox for integration of any kind of LON device easy and quick.

	ASCI Baudrate Data Bits Parity 9600 Baudrate Data Bits Parity 9600 Baudrate Data Bits Parity 9600 Baudrate Data Bits Parity 10 Timeout Send OK for writes For read: >Daeaa=xxtr When a LDN data change, it will send: >Daeaa=xxtr where 'aaaa' is the address asci, 'tr' is a carriage return and xx is a numeric value: 0, 1, 22.22,	LON 7e Domain 1 Lenath Domain 1 Subnet 0 Node Addresing: © Neuron ID C Subnet/Node Poll period: 50 A-Basic Version	Devices Device 1	Neuron ID [0451F7310200 Subnet Node 1 1 Name +/-	
--	--	---	---------------------	---	--

TRADEMARKS: All trademarks and tradenames used in this document are acknowledged to be the copyright of their respective holders. The information in this document may change without preadvise.

© Intesis Software S.L. - All rights reserved



tel +34 938047134

7/9

7. Technical characteristics



Envelope	Plastic, type PC (UL 94 V-0). Size: 107mm x 105mm x 58mm.
Color	Grey. RAL 7035.
Power	9 to 30Vdc +/-10% 1.4W.
	24Vac +/-10% 1.4VA.
	Power connector is a 2 poles plug-in terminal block.
Terminal wiring (for	Per terminal: solid wires or stranded wires (twisted or with ferrule) 1 core: 0.5mm ² 2.5mm ²
power supply and	$1 \text{ core: } 0.5 \text{mm}^2$ 2.5mm^2 2 cores: 0.5mm^2 1.5mm^2
low-voltage signals)	3 cores: not permitted
Mounting options	Wall
01	DIN rail EN60715 TH35.
Serial ASCII port	1 x Serial RS232 (DB9 male DTE).
Ethernet port ³	1 x Ethernet 10BT RJ45.
LON Port	1 x LON (TP-FT/10) (2 poles plug-in screw terminal block).
LED indicators	1 x Power.
	2 x LON port activity (Tx, Rx).
	2 x ASCII port activity (Tx, Rx).
	2 x ETH port activity (Link, Act.).
	1 x LON Service. ¹
Push buttons	1 x LON Service. ¹
Console port	RS232. DB9 female connector (DCE).
Configuration	Via console port. ²
Firmware	Allows upgrades via console port.
Functional	0°C to +70°C
temperature range	
Functional humidity	25-90% at 50°C, non condensing
range Drotaction	
Protection	IP20 (IEC60529).
RoHS conformity	Compliant with RoHS directive (2002/95/CE). CE conformity to EMC directive (2004/108/EC) and Low-voltage directive
Certifications	(2006/95/EC)
	EN 61000-6-2; EN 61000-6-3; EN 60950-1; EN 50491-3

¹ Not used for the moment. Reserved for future use.

² Along with the device it is also supplied a standard DB9 male - DB9 female 1.8 m. cable for configuring and monitoring the device using a PC via serial COM port. The configuration software, compatible with MS Windows[®] operating systems, is also supplied.

³ Used for console connection and ASCII TCP connection.

TRADEMARKS: All trademarks and tradenames used in this document are acknowledged to be the copyright of their respective holders. The information in this document may change without preadvise.

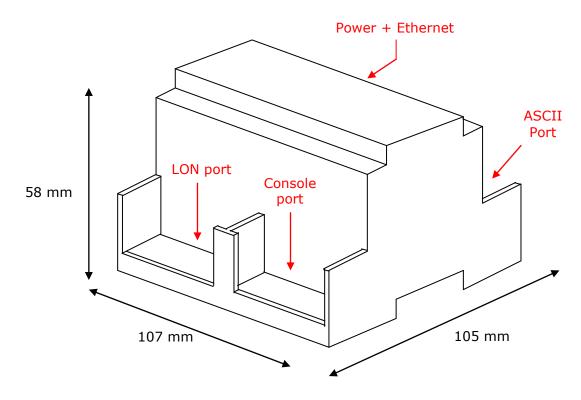
The information in this document may change without preadwise.

© Intesis Software S.L. - All rights reserved IntesisBox is a registered trademark of Intesis Software SL

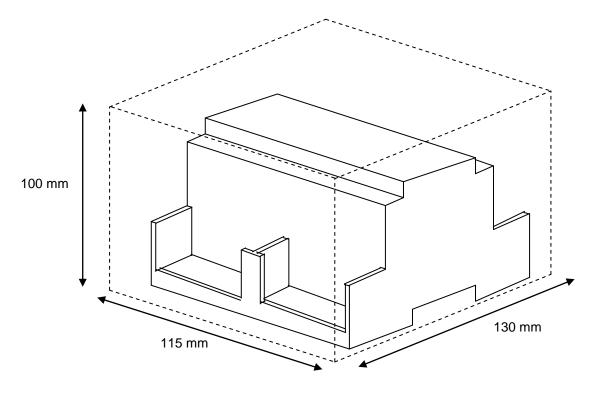


8. Dimensions

External dimensions:



Recommended available space for its installation into a cabinet (wall or DIN rail mounting), with space enough for external connections:



TRADEMARKS: All trademarks and tradenames used in this document are acknowledged to be the copyright of their respective holders. The information in this document may change without preadvise.

© Intesis Software S.L. - All rights reserved

 http://www.intesis.com info@intesis.com +34 938047134 9/9